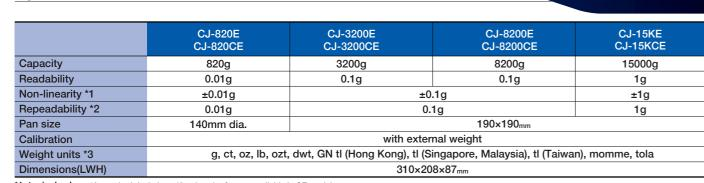
#### **Specifications**



\*1 typical value \*2 standard deviation \*3 only g, kg &ct are available in CE models.

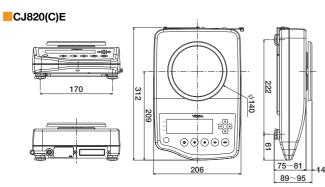
#### Options

CJ-R4	RS422A output (D-sub 9p)	
CJ-BZ	Buzzer output	
CJ-LM	Relay contact (Din 9p)	
CJ-LS	Full pack (BZ, RS, LM)	
CJ-BT	Dry -cell battery	
CJ-WR	Water-proof cable for RS232C output (9PWP-9P)	
AJUH(S)	Under-weighing hook	
CJ-AP(S)	Bucket for animal weighing (820g)	
CJ-AP(M)	Bucket for animal weighing (3200g)	
CJ-AP(L)	Bucket for animal weighing (8200g-15kg)	

#### **Common Specification**

Measuring system		Power source	: AC120/230V 6DC	
		: Tuning-fork frequency sensing	Output	: RS232C (standard)
	Tare	: Full weighing range	IP rating	: 65
	Display	: LCD with Back-light		

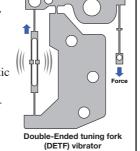
#### **Dimensions**

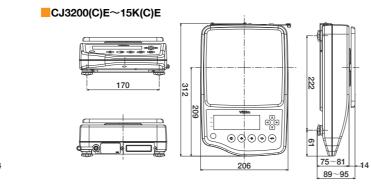


## What makes the tuning-fork sensor so precise?

The tuning-fork sensor measures force or mass by gauging

changes in oscillation frequencey when a load is applied to a long, narrow vibrator, and it digitally outputs the readings. Unlike load cell or electromagnetic systems, the tuning-fork sensor does not rely on material distortion, electromagnetic force, heavy power cunsumption, or A/D converters, so its inherent margin of error is extremely small, and its high precision can be maintained for a long time.





The contents of this catalogue are subject to change due to modifications and/or other reasons.

SHINKO DENSHI CO., LTD.

SHINKO DENSHI CO., LTD. 1-52-1 ITABASHI, ITABASHI-KU, TOKYO 173-0004 TEL: 81-3-5944-1643 EAX: 81-3-6905-5526

TEL: 81-3-5944-1643 FAX: 81-3-6905-5526 URL: https://www.vibra.co.jp/global/ E-mail: shinko-denshi@vibra.co.jp f www.facebook.com/VIBRAbalance

Distributed by:	



#### HEAVY DUTY TUNING-FORK BALANCE







# WATER PROOF FINE-PARTICLE PROOF STAINLESS STEEL CASE

# **IP 65 WATER & DUST PROOF BALANCE**



As heavy-duty high-precision balance with water & dust proof feature, CJ series promises the excellent performance in any environment, dust atmosphere, mist, oil splashes, dark condition... etc. The stainless-steel upper case is resistent to chemical products, and easy to clean.

CJ series provides multi-function & multi-mode measurement and covers the wide weighing range from 820g to 15kg with minimum readability 0.01g.

This is the best solution to your every needs.

# **Series**

#### **Premier Class Precision Balance**

- Heavy duty - High performance - Reliable measurement





#### **Animal weighing**

CJ series has animal weighing mode which can accurately weigh the moving animal. The special bucket for animal weighing is available as option.



## Stainless steel highly resistent to tough conditions

Mirror finished stainless steel housing easy to clean, durable to tough conditions.





#### **Connecting to outside devices**

RS232C output is equipped as standard, easy connection to outside devices like PC. Plentiful outputs besides RS232C are available as option (special WP cable option is necessary when CJ should be used with RS232C output as water-proof).



#### Minimize the response time and keep the indication stable

Unique tuning-fork sensing system achieves the high speed response and stable indication necessary for reliable measurement. The fast response ensures the comfortable and efficient operation.

#### **Clearly visible back light**

Large LCD (18mm height) with blight back light make the weighing operation easy and comfortable even in the dark location.

#### **Density Measurement**

The density can be measured in "density measurement mode" with under-weighing hook (hook is option).





#### Low energyconsuming, high portability

Low energy-consuming design allows CJ series to operate for 200 hours with dry-cell battery (when back-lit is OFF). It is very much suitable for mobile use (32-hour operation with dry-cell battery in case of back-lit ON).



## Various measurement modes & functions for industrial weighing

Parts counting, percentage, comparator, density measurement... CJ is the answer to various requirements in the industrial weighing. You can easily set the appropriate mode with arrow key.

